





# **Deliverable 3.1**

## Categorization Tool

	Deliverable D 4.1	Categorization Tool	19.05.2012
Project type:	Pilot B		
Project acronym:	ATLAS		
Grant Agreement	number: <b>250467</b>		

Project coordinator name, title and organisation: Anelia Belogay, CEO; Diman Karagiozov, CTO Tetracom Interactive Solutions Tel: +35924950444 Fax: +35924950443 E-mail:anelia@tetracom.com, <u>diman@tetracom.com</u> Project website address: <u>www.atlasproject.eu</u>

Authors:

Anelia Belogay, Diman Karagiozov, Radostin Surilov (Tetracom) Project co-funded by the European Commission within the ICT Policy Support Programme

Dissemination level: PUBLIC







### **Document history**

Revision	Date	Author	Description
0.1	5 May 2012	Diman Karagiozov	initial version, table of contents
0.2	19 May 2012	Radostin Surilov	algorithms, references
0.3	03 June 2012	Diman Karagiozov	i-Publisher integration and categorization UI
0.7	28 June 2012	Diman Karagiozov	Tests
1.0	30 June 2012	Anelia Belogay	Final version

## **Statement of originality**

This deliverable contains original unpublished work except where clearly indicated otherwise. Acknowledgement of previously published material and of the work of others has been made through appropriate citation, quotation or both.

atlas project



## Table of contents

**Document history** Statement of originality Overview Automatic Categorization Tool Requirements Environment and user requirements Software requirements ACT features Asynchronous communication Features types Feature space reduction **Classifiers** Building a model Using a model <u>Algorithms</u> CFC and CFC-modif **Relative entropy** Naive Bayesian LDA (experimental) **Bisecting K-Means clustering** Adding a new classifier Testing Training/Testing corpora Performance results Regression tests Conclusion References Appendix A: i-Publisher user interface Taxonomy editor Training a model Categorization widget **Clustering widget** Backend evaluation tool

#### atlas



project

## Overview

The document classification is a task which assigns a document to one or more categories or classes in a taxonomy. As the automation of this process is of great importance for modern applications, a variety of methods have been developed during the last several years.

The methods for automatic classification can be split into two groups – statistical algorithms and structural algorithms. Examples for statistical algorithms are Regression and Naïve Bayes. The structural algorithms can be further divided into Rule Based (Decision Trees, Production rules), Distance Based (kNN, Centroid) and Neural Networks (Marmanis, Babenko, 2009).

Single-label classification is concerned with learning from a set of documents, which are associated with a single label (class) - I from a set of labels - L. In multi-label classification each document can be associated with more than one label from L. If L contains exactly two labels, the learning problem is called binary classification, and if L contains more than two labels, the problem is called multi-class classification (Tsoumakas, Katakis, 2007).

The automatic categorization tool (ACT), developed in the scope of the ATLAS project, focuses on the multi-label multi-class automatic categorization task. Furthermore, a convenient graphical user interface for building and evaluating categorization models has been provided as part of the integration between the ACT and the content management system component in ATLAS, namely i-Publisher.

This document is organized as follows:

- the "Automatic categorization tool" chapter focuses on the requirement, software architecture and implemented features of the ACT;
- the "Algorithms" chapter enlists the categorization algorithms which have been integrated in the ACT. The API for integrating new algorithms is well documented;
- the "Testing" chapter describes the testing and evaluation infrastructure, regression tests strategy and the ACT performance on the Reuters-21578<sup>1</sup> corpus and the EUDocLib<sup>2</sup> set of documents;
- the final chapter provides ideas for extending the ACT with additional categorization algorithms and better exploitation of the ACT results in the WP5 ("Text summarization") and WP6 ("Machine translation") related tasks.
- "Appendix A" describes the integration of the ACT in the i-Publisher ATLAS component.

## Automatic Categorization Tool

This chapter describes the requirements for the ACT and the architecture of the categorization tool and depicts the integration patterns in i-Publisher. Finally, we present a short walkthrough through the i-Publisher user interface with respect to the categorization

<sup>&</sup>lt;sup>1</sup> http://about.reuters.com/researchandstandards/corpus/

<sup>&</sup>lt;sup>2</sup> EUDocLib (http://eudoclib.atlasproject.eu/) is a proof-of-concept web site developed entirely with i-Publisher. The website contains more than 140'000 EURLex (http://eur-lex.europa.eu/) documents, categorized within 3 subsets of EuroVOC (http://eurovoc.europa.eu/) thesaurus.





functionalities in ATLAS.

#### **Requirements**

#### **Environment and user requirements**

project

The ATLAS automatic categorization tool is used in a multilingual and multi-domain environment. Furthermore, the volume of the categories varies - from less than 100 in i-Librarian<sup>3</sup> and Reuters-21578 to more than 5'000 in EUDocLib. The volume of the training and test data also varies - from less than 10 documents per category in i-Librarian and an average of 100 training instances in Reuters-21578, to more than 20'000 training documents per category in EUDocLib.

#### Software requirements

The following software requirements have been derived from the above-mentioned user requirements and environmental settings. The ACT tools should:

- be language independent, in order to address the multilingual aspects of the data; •
- be domain independent, so that they can be used for building categorization models for various domains with variable categorization label sets;
- provide means of choosing optimal categorization model settings, in order to address • the variable sizes of training corpora and categorization labels sets;

Furthermore, the ACT should be integrated within i-Publisher in order to enable the users to manage the categorization label sets, training data and models, as well as to suggest the most appropriate labels for one or more documents to the user.

Finally, the ACT should support the i-Publisher users to organize their content even if there is minimal or no training data.

#### **ACT** features

The ACT features message-based network-distributed communication; various feature types for the categorization feature space; various feature space reduction techniques; an extensible classifier (algorithm) infrastructure: three available classifiers and one clustering algorithm; model builder; model applier and results assembler. All these features and components are described in the following subchapters. Additionally, ACT is integrated in ATLAS in the backend and GUI layers.

#### Asynchronous communication

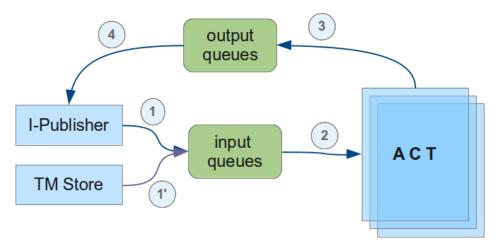
The automatic categorization tasks (training and predicting) usually require substantial hardware resources, therefore the classical request-response pattern cannot be applied. We adopted a network-distributed architecture, based on an asynchronous message processing framework (ActiveMQ or RabbitaMQ<sup>4</sup>). All requests for model building, label predictions and document clustering are firstly sent to input queues. Software components, designed

<sup>&</sup>lt;sup>3</sup> i-Librarian (www.i-librarian.eu) is a website implemented completely with i-Publisher. Being a digital library, a categorization tool is of a great benefit for organizing the content. The categorization functionalities in i-Librarian feature the supervised and unsupervised machine learning algorithms.

<sup>&</sup>lt;sup>4</sup> ApacheMQ - http://activemg.apache.org ; RabbitMQ - http://www.rabbitmg.com/



to handle **one specific type of messages** check out a message from an input queue and process the message. The result is sent to an **output queue** once the processing of the task is over. Then i-Publisher collects the result from the output queue and stores it in a database. The diagram below depicts this workflow.



This top-level architecture has an important advantage - horizontal scalability can be easily achieved by adding another ACT engine which connects to the same input and output queues.

#### Features types

We use the output of the language processing chains, developed in WP4<sup>5</sup> (Language Processing Chains), in order to address the multilingual aspect of the processed data. Each entity (sentence, token, noun phrase and named entity) is represented by its unique identifier (ID). In this way, each document is presented as a sequence of natural numbers and in this way the input to the ACT becomes language independent. Another benefit of presenting the documents as a sequence of numerical features is that we can use high performance and low-memory footprint JAVA collections.

The categorization feature space can be based on the following types of features:

- token each token is identified by its lemma, PoS and word sense;
- lemma the same as token but the PoS and word sense information is not used;
- noun phrase the document is presented as a sequence of its noun phrases only;
- head nouns the document is represented as a sequence of the head nouns of the noun phrases in this document;

Currently, a mixed type feature space is **not** supported by the ATLAS categorization tool.

#### Feature space reduction

As the dimension of the feature space can be huge, we provide several feature space reduction techniques (FSRT). It is possible to chain several FSRT, e.g. firstly the feature space is reduced by the first FSRT in the chain, then by the second, and so on. The

<sup>&</sup>lt;sup>5</sup> WP4 (Language Processing Chains) has ended in month 21 (December 2011). The results from this work package are harmonized chains of heterogeneous NLP tools which provide tokenization, sentence splitting, POS tagging, lemmatization, noun phrase chunking and named entities recognition in Bulgarian, English, German, Greek, Polish and Romanian. Detailed description of the NLP tools, the integrated chains, quality and performance of the LPCs can be found in deliverable D4.1.





currently supported FSRT are:

- top\_N this technique assigns weight to each feature in the space and retains only the best N features. N could be a number, e.g. 5000, or a percentage, e.g. 5%, of the feature space;
- prune this technique selects only features that are common for more than "prune\_below" and less than "prune\_above" documents;
- chi2 this technique implements the **χ2** distribution<sup>6</sup> with one degree of freedom to test how important one feature is for a given category/label. For example, chi2\_100 selects the 100 best (according to the **χ2** score) for each category in the model.

#### Classifiers

Once the feature space is defined and optionally reduced, each classifier (classification algorithm) builds a normalized weighted structure for each category. This structure is either represented as a vector in the feature space (for centroid classifier) or as a probability distribution (for naive bayesian and entropy classifiers). The categorization model is actually a serialized version of the set of all weighted structures.

#### Building a model

Firstly, the i-Publisher user decides on the model feature type and dimension reduction techniques. Secondly, the i-Publisher backend sends the request for building a specific model to an input queue.

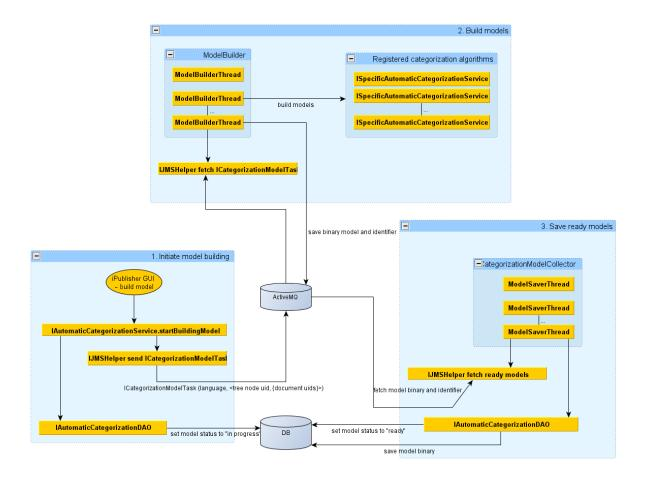
The ACT then checks out the message and builds a model for each of the available/ configured classifiers (algorithms). This process fetches the training data, builds the feature space, reduces it, forms the vectors for each category and normalizes them. The set of vectors is then serialized and sent to an output queue.

Finally, i-Publisher fetches the built model from the output queue, saves it in the database and marks the model as "ready-to-be-used".

The schema below outlines the main steps in the building of a categorization model. It is important to note that each classifier uses its own model.

<sup>&</sup>lt;sup>6</sup> http://en.wikipedia.org/wiki/Chi-squared\_distribution





#### Using a model

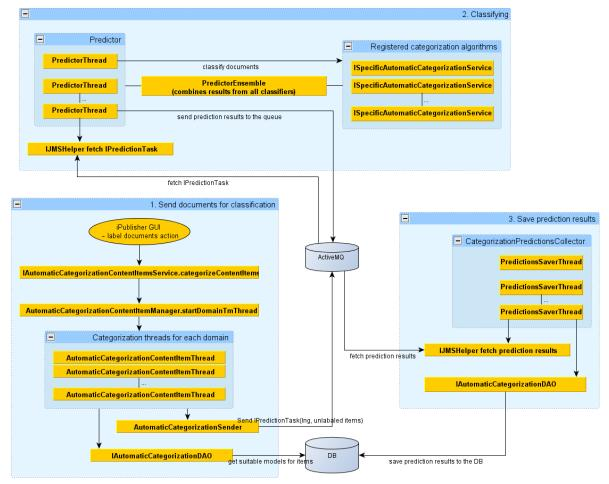
The process of using a model consists of the following steps:

- 1. the user (i-Publisher, i-Librarian, or anonymous from another ATLAS component) triggers and action for predicting the categories of one or more content items;
- according to the configuration of the initiating component, the categorization action is either immediately sent for execution or queued. The second option is useful when a batch of content items are being categorized. The optimal batch size was experimentally set to 128 content items;
- 3. for each classifier
  - a. each document is presented with its features (matching the feature type of the model);
  - b. a normalized weighted structure (vector or probability distribution) is created for each document;
  - c. each structure is "matched" against each category in the model and a category score is calculated. The score is either a distance or a probability;
  - d. the result contains the score for each category for each document in the batch.
- 4. the results from all classifiers are assembled and the top-N categories for each document in the batch are sent to an output queue;
- 5. i-Publisher then connects the messages from that output queue and stores the results in the database.

The diagram below depicts the process of predicting categories for one document or a batch



#### of documents.



#### Algorithms

The categorization algorithms described here are available in the ACT. Individual evaluation for each of the algorithms has been performed on the Reuters-21578 corpus. The results of the evaluations can be found in the "Performance results" subchapter.

#### CFC and CFC-modif

The Class-Feature-Centroid (CFC) and its modified version (CFC-modif) classifiers are based on the work by Hu Guan, Jingyu Zhou and Minyi Guo from the Shanghai Jiao Tong University.

The Centroid-based approaches feature short training time and testing time due to their computational efficiency. However, the accuracy of centroid-based classifiers is inferior to SVM, mainly because the centroids found during construction are far from perfect locations.

The Class-Feature-Centroid (CFC) classifier for multi-class, single-label text categorization is built from two important class distributions: inter-class term index and inner-class term index. CFC defines a novel combination of these indices and employs a denormalized cosine measure to calculate the similarity score between a text vector and a centroid. Experiments





on the Reuters-21578 corpus show that CFC consistently outperforms the state-of-the-art SVM classifiers on both micro-F1 and macro-F1 scores. CFC is more effective and robust than SVM particularly when data is sparse.

#### **Relative entropy**

This classifier, based on the Kullback–Leibler divergence<sup>7</sup> (also information divergence, information gain, relative entropy, or KLIC), is a non-symmetric measure of the difference between two probability distributions - P and Q. KL measures the expected number of extra bits required to code samples from P when using a code based on Q, rather than using a code based on P. Typically, P represents the "true" distribution of data, observations, or a precisely calculated theoretical distribution. The measure Q typically represents a theory, model, description or an approximation of P.

The text categorization is performed using the Kullback-Leibler distance between the probability distribution of the document and the probability distribution of each category. Using the same representation of categories, experiments show a significant improvement when the above mentioned method is used. The KLD method achieves substantial improvements over the *tfidf*<sup>8</sup> performing method.

#### Naive Bayesian

In simple terms, a naive Bayes classifier<sup>9</sup> assumes that the presence (or absence) of a particular feature of a class is unrelated to the presence (or absence) of any other feature, given the class variable. For example, a fruit may be considered to be an apple if it is red, round, and about 4" in diameter. Even if these features depend on each other or upon the existence of the other features, a naive Bayes classifier considers all of these properties to independently contribute to the probability of this fruit being an apple.

Despite their naive design and apparently over-simplified assumptions, naive Bayes classifiers have worked quite well in many complex real-world situations. In 2004, analysis of the Bayesian classification problem has shown that there are some theoretical reasons for the apparently unreasonable efficacy of naive Bayes classifiers. An advantage of the naive Bayes classifier is that it only requires a small amount of training data to estimate the parameters (means and variances of the variables) necessary for classification. Because independent variables are assumed, only the variances of the variables for each class need to be determined and not the entire covariance matrix. Our experiments showed that using Naive Bayesian classifier in a combination with Laplace smoothing<sup>10</sup> significantly improves the quality of the classifier.

LDA (experimental)

<sup>&</sup>lt;sup>7</sup> http://en.wikipedia.org/wiki/Kullback%E2%80%93Leibler\_divergence

<sup>&</sup>lt;sup>8</sup> http://en.wikipedia.org/wiki/Tf\*idf

<sup>&</sup>lt;sup>9</sup> http://en.wikipedia.org/wiki/Naive\_Bayes\_classifier

<sup>&</sup>lt;sup>10</sup> http://en.wikipedia.org/wiki/Laplace\_smoothing





LDA is an experimental algorithm, which uses generative model<sup>11</sup> for dimension reduction and applies machine learning techniques to obtain the appropriate categories. The experimental algorithm used for space reduction is based on the Latent Dirichlet Allocation (LDA) model developed by David Blei. In the this approach we treat LDA as an algorithm which reduces the number of features representing a document down to the K 'most meaningful'. LDA represents each document as the vector of those features (all features values sum to one, most significant one has the highest value). Suppose we have assigned those LDA features to the text. Such an assignment is a vector in R<sup>K</sup>, where K is the number of features. In this case we face a typical problem of mapping K LDA features to N categories. You can consider this task the problem of the machine learning and use such methods as support

vector machine, k nearest neighbors, etc.

#### **Bisecting K-Means clustering**

K-means (MacQueen, 1967) is one of the simplest unsupervised learning algorithms that solve the well known clustering problem. The main idea is to define k centroids, one for each cluster. These centroids should be placed in a smart way because a different location causes a different result. According to the literature, bisecting k-means clustering has better performance than the standard k-means algorithm and comparable quality to the hierarchical clustering.

Currently, the ACT implements the bisecting k-means for clustering and in-house topic modelling technique. LDA topic modelling will be also available in the ACT by the end of the project.

#### Adding a new classifier

The ACT implementation is OSGi<sup>12</sup>-based and adding a new classifier actually means that a new service, implementing the ISpecificAutomaticCategorizationService (com.tetracom.atlas.textmining.categorization.api.service.ISpecificAutomaticCategorizationS ervice) interface should be made available in the ACT OSGi container.

ThelSpecificAutomaticCategorizationService interface has two self-explanatory methods **buildModel** and **useModel**:

<sup>&</sup>lt;sup>11</sup> Generative model for a document is based on the assumption, that documents can be created by sampling from hidden random variables, which describe theirs structure. Generative model is a concept drawn from statistical models and so topics models are examples implementing broader class of formalisms used to describe the different phenomena (e.g. modeling of the DNA, proteins, evolution of the population).

<sup>&</sup>lt;sup>12</sup> http://www.osgi.org/Main/HomePage



pa	<pre>ackage com.tetracom.atlas.textmining.categorization.api.service;</pre>
∍in	nport java.util.List;
pι	<pre>ublic interface ISpecificAutomaticCategorizationService {</pre>
Э	<pre>public IBinaryModel createModel(</pre>
	UUID modelUid,
	String IngCode,
	<pre>Map&lt; UUID, Set&lt; UUID &gt;&gt; trainingItems,</pre>
	String algorithmIdentifier
	) throws Exception;
9	<pre>public Map&lt; UUID, Map&lt; UUID, Double &gt;&gt; useModel(</pre>
	IBinaryModel model,
	UUID modelUid,
	String lngCode,
	List< UUID > unlabeledItems,
	int threadSequence
	) throws Exception;
	<pre>public String getAlgorithmName();</pre>
}	

Sample implementation of the classifier service can be found in the following plugins:

- com.tetracom.atlas.textmining.categorization.algorithms;
- com.tetracom.atlas.textmining.categorization.mallet.lda;
- com.tetracom.atlas.textmining.categorization.mulan;
- com.tetracom.atlas.textmining.categorization.unizd.

## Testing

Series of evaluation and regression tests have been performed in order to ensure the stable consistent high-quality work of the automatic categorization tool in ATLAS. This chapter describes the testing environment and corpuses, provides an overview of the performance and quality results and finally elaborates on regularly executed regression test scenarios.

#### **Training/Testing corpora**

The ATLAS ACT is theoretically language independent and it should not matter what training/test corpus will be used for the evaluation of the tool. Furthermore, there are no freely-available corpora, annotated for the text categorization task. Therefore we focus the initial evaluation of the ACT on the Reuters-21578 corpus.

Reuters-21578 collection Apte' includes 12,902 documents for 90 classes, with a fixed splitting between test and training data (3,299 vs. 9,603). The categories are presented as different directories. The set of files (one for each document,) associated with the target category, are stored in each directory. The non-labeled documents from the Reuters corpus are stored in the directory *"unknown"*. The document file names are increasing non-repeating numbers for fast document indexing. Two different main directories (test and training) store the training/testing data.

The corpus was firstly imported in ATLAS in the form of content items from two content types - ReutersTrainingItem (7768) and ReutersTestItem (3019 items). The items in the *"unknown"* 



category were excluded from the experiments. Secondly, the imported content items were processed by the English LPC and various categorization models were built.

The evaluation procedure compares the manually categorized test items to the automatically suggested categories (folders). The precision, recall and f1-measure are provided for each category in the model. The evaluation is completed with the micro and macro f1-measures for the whole model.

#### **Performance results**

The conducted experiments aim:

- to ensure that the implementation and integration of different classifiers is properly done and the quality of each individual classifier is inline with the state-of-the-art results;
- to completely exploit the semantic annotations made available from WP4 (Language Processing Chain) and to study the influence of the feature type on the classifier quality.

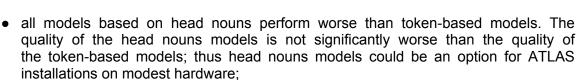
A table with detailed information on each of the experiments can be found at <u>https://docs.google.com/spreadsheet/ccc?</u> key=0AuWVg\_Q7c1mudExmNVJBMHgyTXdaeWhiTGhlcEZIX1E.

	Α	В	С	D	E	F	G	н	1	J	к	L	м
1	No	Feature type	Feature reduction	Features count	Lablas	CFC-m	odif	Relative E	Entropy	Naive Ba	esyan	Enseer	nled
2	NO	reature type	reature reduction	reatures count	Lables	micro f1	macro f1	micro f1	macro f1	micro f1	macro f1	micro f1	macro f1
3	1				1	0.8256	0.7936	0.8763	0.7154	0.8360	0.6384	0.8524	0.7248
4	2		top_100	39017	2	0.8924	0.8654	0.9313	0.8088	0.8970	0.7126	0.9078	0.8208
5	3				3	0.9232	0.8915	0.9477	0.8453	0.9222	0.7528	0.9276	0.8638
6	4				1	0.8068	0.7170	0.8675	0.6882	0.8343	0.6354	0.8478	0.7183
7	5		top 20		0.8803	0.8528	0.9245	0.7734	0.8880	0.6738	0.8994	0.7870	
8	6				3	0.9101	0.8674	0.9440	0.8164	0.9152	0.7320	0.9232	0.8474
9	7				1	0.7790	0.6817	0.8632	0.6536	0.8434	0.6828	0.8434	0.6828
10	8	token	top_10	3900	2	0.8632	0.7687	0.9168	0.7253	0.8890	0.6890	0.8967	0.7677
11	9				3	0.8981	0.8257	0.9380	0.7806	0.9135	0.7182	0.9182	0.8216
12	10				1	0.7438	0.5688	0.8528	0.6281	0.8374	0.6345	0.8374	0.6841
13	11		top_5	1950	2	0.8310	0.6811	0.9064	0.7253	0.8944	0.6811	0.8860	0.7670
4	12				3	0.8719	0.7409	0.9333	0.7627	0.9155	0.7175	0.9118	0.790
15	13				1	0.5650	0.3946	0.7795	0.4936	0.8050	0.5312	0.7365	0.522
16	14		top 1	391	2	0.6575	0.5052	0.8578	0.5982	0.8797	0.65 4	0.8145	0.6256
17	15				3	0.7123	0.5514	0.8958	0.6583	0.9052	0.6745	0.8501	0.6541
18	16				1	0.5516	0.3627	0.6408	0.4432	0.7305	0.4985	0.7166	0.4839
19	17		top 100	top 100 4694	2	0.6794	0.4871	0.7947	0.5577	0.8343	0.6099	0.7989	0.6022
20	18				3	0.7343	0.5640	0.8423	0.6311	0.8729	0.6635	0.8374	0.654
21	19				1	0.5461	0.3654	0.6383	0.4371	0.7329	0.4966	0.7127	0.5028
22	20		top 50	2347	2	0.6685	0.4808	0.7934	0.5537	0.8323	0.6228	0.7962	0.6002
23	21				3	0.7266	0.5487	0.8393	0.6215	0.8723	0.6682	0.8376	0.6695
24	22	head			1	0.5115	0.3451	0.6213	0.4044	0.7305	0.4862	0.7033	0.4822
25	23		top_20	938	2	0.6311	0.4266	0.7155	0.5198	0.8278	0.5566	0.7866	0.5738
26	24				3	0.6970	0.4985	0.8257	0.5951	0.8682	0.6354	0.8243	0.6288
27	25				1	0.4003	0.2656	0.5351	0.3175	0.7087	0.4400	0.6274	0.3472
28	26		top_5	234	2	0.5273	0.3432	0.6331	0.4311	0.8020	0.5315	0.7264	0.4796
29	27				3	0.5919	0.3989	0.7601	0.4935	0.8460	0.5634	0.7647	0.5559
30	28				1	0.8128	0.7547	0.8712	0.7244	0.8615	0.7048	0.8551	0.743
31	29		chi2 100	6271	2	0.8886	0.8460	0.9316	0.7933	0.9215	0.7938	0.9168	0.831
32	30		-		3	0.9252	0.8862	0.9530	0.8271	0.9420	0.8331	0.9383	0.8779
33	31				1	0 8070	0 7456	0 8601	0 7075	0.8547	0.6017	0.8581	0 7700

The following conclusions can be made based on the presented results:

- all implemented classifiers perform properly and their quality is comparable with the state-of-the-art achievements on the Reuters-21578 corpus;
- naive-bayesian classifier is more suitable when the number of features is small (less than 1000); the relative entropy and cfc-modif provide better results with the feature space is bigger (more than 4000 features);
- as expected, reducing the feature space decreases the overall quality of the model but the deviation is acceptable, especially when the feature space is reduced 5 or 10 times;





• the quality of models using the chi-2 feature reduction technique is comparable (or slightly better) than the *tf.idf* top\_N feature reduction. However, the complexity of the chi-2 test is O(n<sup>2</sup>). One should use the chi-2 reduction having in mind that the models are (re)built rarely;

#### **Regression tests**

The quality of the results of the categorization engine strongly depends on the quality of the training and test data. In order to assess the quality of the categorization algorithms, the tests are performed on the well-known and scientifically recognized Reuters-21578 corpus. We record a precision, recall and f1-measure for all 90 categories, as well as the microand macro- f1-measure for the whole data set and use them as a template to be compared with the results provided by the newly built model. A test fails if the difference between the recorded and the newly calculated f1-measure is greater than a predefined constant (threshold).

We test the multilingual aspects of the automatic categorization for each of the 80 top-level categories used in i-Librarian. The automatic test builds the categorization models for each language and checks their validity by categorizing the **training** documents. This test fails if the f1-measure is not in a predefined interval for each category. The upper threshold for this predefined interval is set to 0.93 in order to avoid model overfitting.



#### atlas 🛛



## Conclusion

project

Automated text categorization is an important technique for many web applications, such as document indexing, document filtering and cataloging web resources. Many different approaches have been proposed for the automated text categorization problem. Despite the great demand for such functionalities integrated in the modern CMS, there are no robust production- and integration- ready solutions.

The ATLAS automatic text categorization features message-based network distributed communication; various feature types for the categorization feature space; various feature space reduction techniques; extensible classifier (algorithm) infrastructure; three available classifiers and one clustering algorithm; model builder; model applier and results assembler. Finally, ACT is seamlessly integrated in ATLAS in the backend and GUI layers.

### References

Ferrucci, A. Lally, 2004, UIMA: an architectural approach to unstructured information processing in the corporate research environment. Natural Language Engineering 10, No. 3-4, 327-348

G. Tsoumakas, I. Katakis, 2007, Multi-Label Classification: An Overview, International Journal of Data Warehousing and Mining, 3(3):1-13.

Marmanis, Babenko, 2009: Algorithms of the Intelligent Web. Manning, 2009.

Hu Guan , Jingyu Zhou , Minyi Guo, 2009, A class-feature-centroid classifier for text categorisation, Proceedings of the 18th international conference on World wide web, Madrid, Spain, April 20-24, 2009 [doi: 10.1145/1526709.1526737]

Qian, H. "Relative Entropy: Free Energy Associated with Equilibrium Fluctuations and Nonequilibrium Deviations." 8 Jul 2000. http://arxiv.org/abs/math-ph/0007010.

Bigi, Brigitte, 2003, Using Kullback-Leibler Distance for Text Categorization, Advances in Information Retrieval, Lecture Notes in Computer Science vol. 2633. Springer Berlin / Heidelberg.

Peter Harrington (2012). Machine Learning in Action. Manning Publications Co.



## Appendix A: i-Publisher user interface

project

i-Publisher is the front-most ATLAS component providing the GUI (graphical user interface) between the ATLAS users and the lower functional layers of the system. This chapter describes how the ACT is integrated in i-Publisher and which are the key functionalities, related to the test categorization in ATLAS content management system.

#### Taxonomy editor

atlas

As a modern CMS, ATLAS provides means for creating and further managing one or more taxonomies or flat list of keywords: the categorization labels are hierarchically organized; flat keywords lists are treated in the same way as the tree-like keywords; there is no limitations for the number of taxonomies, depth of their hierarchy or the number of keywords in each structure.

The categorization structures are common for all web sites in a given domain and are managed from the "Domain" editor. The user is provided with drag-and-drop UI for managing the hierarchy of keywords and with a simple translation dialog to translate the keywords in the multilingual domains. The screenshots below show the taxonomy editor.

atlas i-publisher		🍪 atlas 🛛 🛄		۲
n Domain 🕂 Create content 合 My	websites 👩 Search 🛛	Working area perspective		
💼 ilib				×
Overview Overview			🔎 💦 Add new categorization tree	×
Surgers	Name 🗘	Description		
Sroups	Domain categorization	Basic domain categorization		
Approval procedures	Languages	New Taxonomy Details		
Sontent model	News categories	New Taxonomy Details		
📑 Data filters	Topics	Extended domain categorization		
Categorisation				
Import :				

"Domain" editor » "Categorization" shortcut » List of available taxonomies



Topics	My websites 👩 Search 📃 Working area perspect					
Properties				_		10
Properties				$\geq$	Domain categorization	
Automatic Categorisation	•:: •:: 🛋 💥			P	۵	
					Computer science	
	Business & Money Accounting, Banking & Money			-	Education	
	Business				Geography	
	Careers, Employment & Human Resour	ces			History	
	Economics			=	Language and Literature	
	<ul> <li>Management &amp; Leadership</li> </ul>				Law Medicine	
	Marketing & Sales				Music and books on music	
	🖸 Real Estate				Natural sciences	
	Computing & Internet				Other	
	Cryptography & Security				<ul> <li>Philosophy, Psychology, Religi</li> <li>Social &amp; Political scienses</li> </ul>	
	Database Management 🚝				Social of Policical Sciences	
	Graphics & Design	Language	Translation			
	Networking	Bulgarian	Бази от данни			
	Operating Systems Programming	English	Database Management			
	Software Applications & Enterprise S	German	Add new language			
Save	WWW & Internet     Fiction & Literature	German Greek				
	Adventure & Survival	- Polish	2			
Export	Drama	Romanian				
Reload	Erotica Fairy Tales, Myths & Fables					
	Pall y Tales, Myths & Pables			-		
Delete					Languages	
Close					News categories	

**"Taxonomy" editor** - toolbar buttons provide means to create new and reorder existing keywords; F2 renames/translates the selected keyword; use drag-and-drop to manage the hierarchy between the keywords.

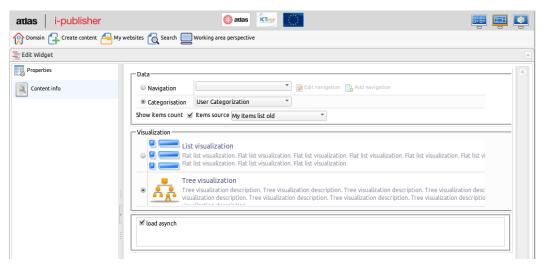
At this stage, the taxonomies can be used for manually categorized content items to form keywords-based navigation widgets.

atlas i-publisher	🍪 atlas 🛛 🚺	$\odot$		
🏠 Domain 📮 Create content 合 My	websites 👩 Search 📃 Working area perspective			
👘 Book.1604363156				×
Overview	Categorisation node	1	Manual tagging	×
Content	Humor			٩
Categorisation	Drama Romance		Domain categorization	
History of changes	Fairy Tales, Myths & Fables		Languages News categories	
Content versions			Topics	
🕂 Add to selection				٩
Create content version	Teens fic		<ul> <li>Adventure &amp; Survival</li> <li>Drama</li> </ul>	
			<ul> <li>Erotica</li> <li>Fairy Tales, Myths &amp; Fables</li> </ul>	
V Analyse text			Fantasy	
Pi Auto tag		•	Horror     Humor	
Cluster!(beta)			Poetry     Romance	Ξ
			Science Fiction	_
			Teens fiction	
			<ul> <li>Thriller, Mystery &amp; Crime</li> <li>History</li> </ul>	
			African History	
Zave Save			Ancient History	

Manual categorization of a content item







Definition of navigation widget based on categorization taxonomy

#### Training a model

Very few content management systems provide a simple user interface for building custom models for automatic text categorization. Most of the automatic categorization functionalities, integrated in the other CMS, use external services, such as AlchemyAPI<sup>13</sup> or OpenCalais<sup>14</sup>. ATLAS project does not replicate the already available services but provides the ATLAS ACT that can be easily tuned via simple GUI, to each individual client or entity. Using the ATLAS ACT tool, a user can easily build models for automatic text categorization, for example, for the domain of biomechanics, black holes or cookery.

The process of building such a tool includes:

- 1. an existing taxonomy, built with the "Taxonomy editor";
- 2. a training/ testing content items. The training content items are first processed by the appropriate LPC and then the results are used to train a model;
- 3. customization/fine-tuning of the model. Here the user can decide on model-specific parameters, such as feature types, feature space reduction techniques, filtering on the initial set of categories (e.g. omit categories with less than 5 training content items).

The following screenshot shows how a model is firstly configured and then built.

atlas i-publisher		🚱 atlas 🛛 🔯	0					
normain 🔂 Create content 合	My websites 👩 Search 📃 Working ar	ea perspective						
Topics						×		
Properties	Model overview					«		
Automatic Categorisation	Model configuration	Model configuration						
	Content types		Include	in a model				
	Book							
	GutenbergBook							
	ModelBook		$\checkmark$					
	Simple Text Item							
	TestBook							
	TestDocument							

13 http://www.alchemyapi.com/

14 http://www.opencalais.com/



	My websites 👩 Search 📃 Working area perspective		
Topics			
Properties	Model overview		
Automatic Categorisation	Model configuration		
Patomate categorisation	Training data		
	Language English		
	Category node	Training files count	
	Business & Money	0	<u>^</u>
	Computing & Internet	0	
	Computer Science	12	
	Cryptography & Security	10	
	Database Management	9	
	Graphics & Design	8	
	Hardware	8	
	Networking	10	
	Operating Systems	11	
	Programming	9	
	Software Applications & Enterprise Systems	9	
	WWW & Internet	7	=
	Fiction & Literature	0	
	Adventure & Survival	/	
	D Drama	8	
	Erotica	3	

"Taxonomy" editor » "Automatic categorization" shortcut » Selecting the set of training items

"Taxonomy" editor » "Automatic categorization" shortcut » Overview of the training content

atlas i-publisher		💮 atlas			III 🗐
pomain 🕞 Create content	My websites 👩 Se	earch Working area perspective	2		
Topics					
Properties	Model overvi	ew			
Automatic Categorisation	Automatic ca	tegorisation model details			
	Language		Status	Action	
	Bulgarian		Empty	► <b>■ X</b>	
	English	Define auto categorization pro			
	German	You are starting model buildi Do yo	ng for German ,which may be a long process. ou want to continue	▶ ■ ×	
	Greek	Minimum content items per category	1		
	Polish	Maximum content items per category	500		
	Romanian	Features type	Tokens 🔻		
		Options	prune_2_15;top_10		
			Cancel Start		
		(			

"Taxonomy" editor » "Automatic categorization" shortcut » Setting the model parameters

A separate model is built for every available classifier (algorithm) for each of the available languages. The automatic categorization functionality becomes available when the first model for a language is built. The categories production process is triggered by saving a content item or manually, through the i-Publisher GUI. The latest option is available for a single content item or a list of content items.

#### Categorization widget

The results of the automatic categorization are visible in i-Publisher, in the "Categorization" tab of the "Content item" editor. Furthermore, these result can be visualized in a website using a "Categorization" widget. This widget is created for each content item.



atlas i-publisher			🌍 atlas 🔤 🚺		🎫 🧮 関
normain 🕂 Create content 合	Ay website	es 👩 Search 📃 Working	area perspective		
Edit classification widget					×
Properties	Class	sification entities			»
No. c		Classification entity	Manually classified	Automatically classified	
	1	🦕 Topics	1	$\checkmark$	
Review	ĭ. ∎	🪘 Domain categorization	<b>⊻</b>	$\checkmark$	
I Fleview		🦕 Languages			
		🪘 News categories			
		Bottom navigation			

### **Clustering widget**

The "Clustering" widget shows the results of the document clustering features of the ACT.

Bulgarian	English
<ul> <li>свят, селище, жител, страна, време</li> <li>реалност, робот, земя, време, вечност (2)</li> <li>свят, убийство, робот, земя, човек (1)</li> </ul>	<ul> <li>og, ikke, jeg, det, på (3)</li> <li>speculation, street, mind, time, hour</li> <li>(1)</li> <li>kind, face, year, time, man (4)</li> <li>day, way, time, woman, man (6)</li> <li>robot, ship, year, time, man (4)</li> <li>year, state, time, man, government (7)</li> <li>world, ship, mile, system, man (3)</li> <li>strategy, leader, conflict, group, regime (3)</li> <li>robot, world, be, being, time (4)</li> </ul>
Number of clusters Go Reload	<ul> <li>day, hand, year, time, man (12)</li> <li>shadow, light, part, body, side (3)</li> <li>world, year, way, time, man (4)</li> </ul>

#### **Backend evaluation tool**

If the user/organization can provide a set of testing item,s the ACT can conduct a formal evaluation of the built models. The backend evaluation tool downloads the test content, processes it through the appropriate LPCs and runs the automatic categorization using the model and the processed data. Then the manual categorization is compared with the automatically suggested. The precision, recall and f1-measure are provided for each category in the model. The evaluation finishes with the micro and macro f1-measures for the whole model.